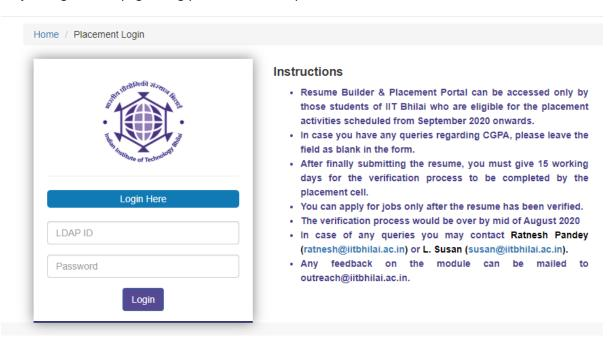


Resume Building and Verification Process

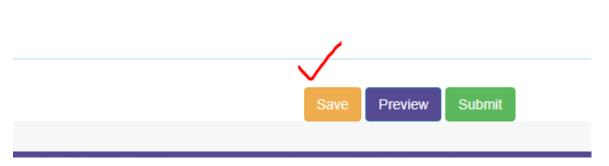
Step 1. Put the following URL on any browser: will be communicated shortly.

Step 2: Login to the page using your LDAP ID and password.

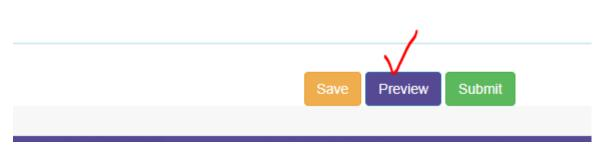


Step 3: Fill the entire form available. (details provided below)

Step 4: Keep on saving the form on regular basis.

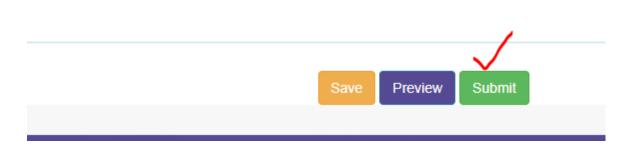


Step 5: You can preview the resume generated by the resume builder any time you wish to by clicking on the Preview Button.



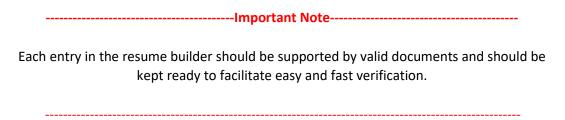
Step 5: After filling all the details, click on Submit Button and wait for the verification process to complete. You can apply for various jobs only after the verification process is completed.

Outreach Cell, Indian Institute of Technology Bhilai, Sejbahar, Raipur, 492015 (outreach@iitbhilai.ac.in)



Verification Process

- 1. The schedule for the verification process will be communicated to you soon.
- 2. Be ready with the scanned copies of all the documents.



Information about the various fields available

Note:

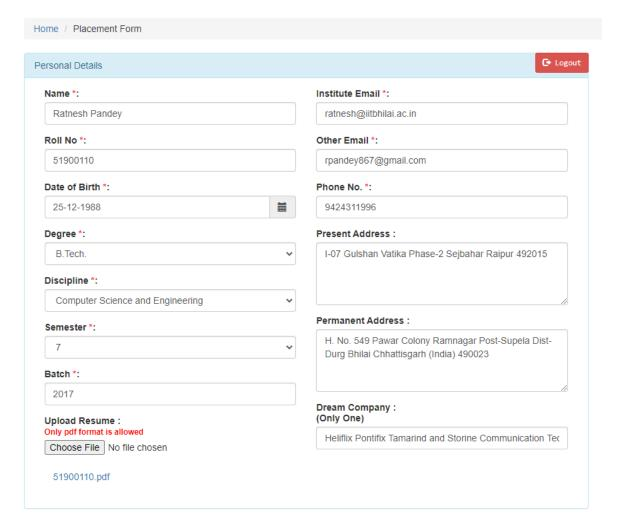
- 1. All the entries marked with * are compulsory to fill.
- **2.** The character limit of each field is marked alongside each field.

A. Personal Details*

S. No.	Entry	Description	Example
1	Name*	Put your name in the space provided in Proper Case	Ratnesh Pandey
2	Roll No. *	Write your 8 digit roll number here.	16004865
3	Date of Birth*	Select your date of birth from the calendar menu available.	Select from the Calendar menu available
4	Degree*	Select your degree from the Dropdown available	B.Tech.
5	Discipline*	Select your discipline from the Dropdown available	Computer Science and Engineering
6	Semester*	Select your semester from the Dropdown available	7
7	Batch*	Write your year of admission in the batch field	2018

8	Institute Email*	Write your institute email in this feild	ratnesh@iitbhilai.ac.in
9	Other Email*	Mention your personal email other than the institute email here	rpandey867@gmail.com
10	Phone No.	Mention your 10 digit phone number	9424311996
11	Present Address	Write your present address here	
12	Permanent Address	Write your permanent address here	
13	Dream Company (Only One)	Mention the name of your dream company here. For dream company clause, refer to the placement policy.	Microsoft
14	Upload Resume	 You can upload your own resume in your own format here. Only pdf format is allowed. You can re-upload the document again yourself whenever you feel so. 	

Example

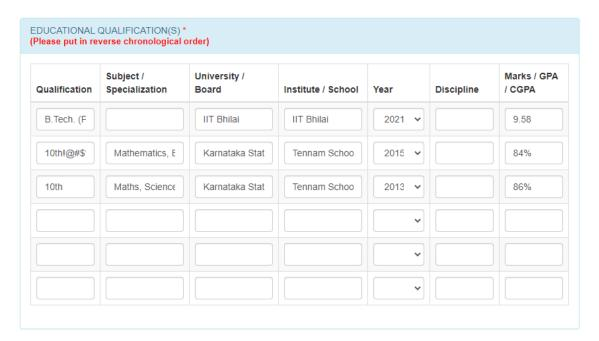


B. Educational Qualifications*

Put your educational qualifications right from 10th to your highest degree in **reverse chronological order (latest first).**

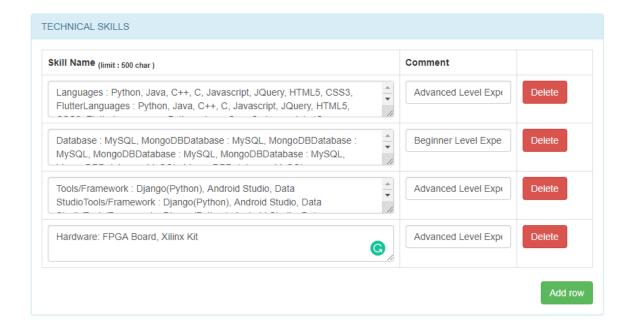
S.	Entry	Description	Example
No.			
1	Qualification	Mention the name of the degree/class	M.Tech., B.Tech., 12 th , 10 th
2	Subject/Specialization	 Applicable to schooling (only 10th and 12th) Write your major subjects you did. 	Physics, Chemistry, Mathematics, English etc.
3	University/Board	 For the latest degree, write IIT Bhilai Write the name of your Board for schooling. 	IIT Bhilai, CBSE, ICSE.
4	Institute/School	 For the latest degree, write IIT Bhilai Write your school name for schooling. 	IIT Bhilai, DPS Bhilai
5	Year	 Write your year of passing for the corresponding graduation/schooling. 	2021, 2017,2015
6	Discipline	 Applicable to Graduation/Post graduation Write your discipline here 	Computer Science and Engineering
7	Marks/GPA/CGPA	Write your percentage, GPA/CGPA obtained in graduation/schooling	90%, 8.5

Example



C. Technical Skills (500 characters)

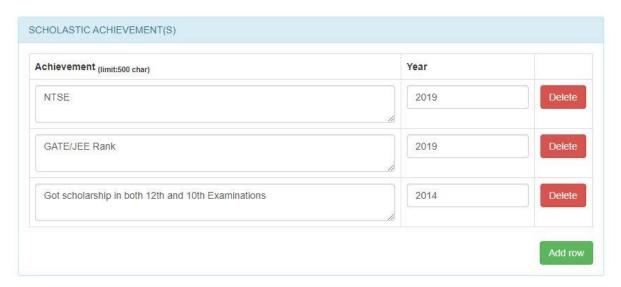
- 1. Put the names of your technical skills you possess along with the comments (if any).
- 2. You can keep on adding rows and add new skills.



D. Scholastic Achievements: (500 characters)

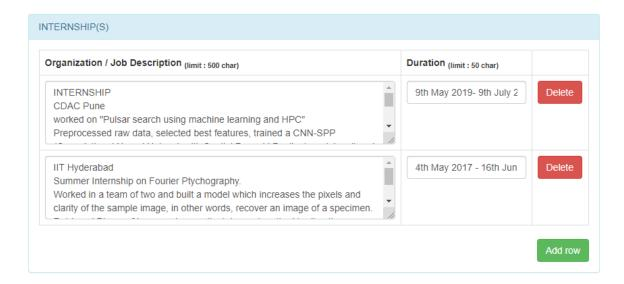
1. Place the information about your scholastic/academic achievements in the space provided along with the year.

Example



E. Internships (500 characters)

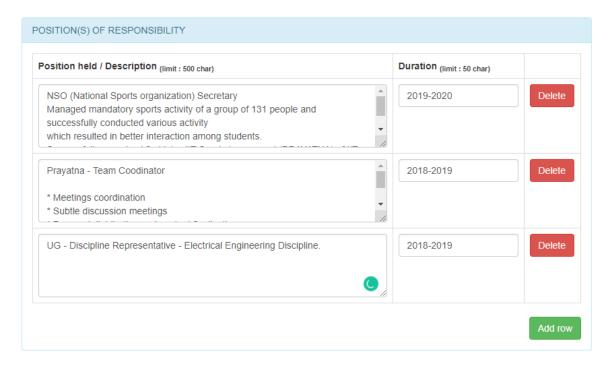
1. List out all the internships you have pursued along with the duration.



F. Positions of responsibility (500 characters)

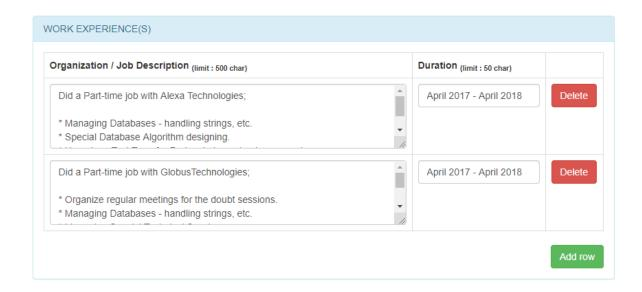
1. Write description about your positions of responsibilities (if any) in the space provided along with the duration.

Example



G. Work Experiences (500 characters)

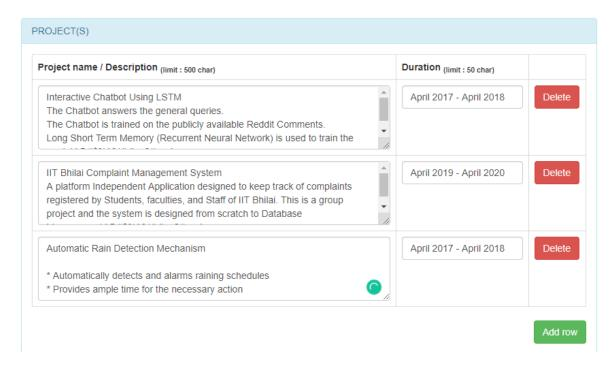
1. List out your work experiences here, if any



H. Projects (500 characters)

- 1. This is an important field as this could be of special interest to the recruiters. Hence Projects field should be carefully and diligently filled.
- 2. Write the Project name and Description in the space provided along with the duration.

Example



I. Extracurricular activities (500 characters)

1. Put the information about the extracurricular activities here.



J. Strengths (500 characters)

1. List out your strengths in the space provided.

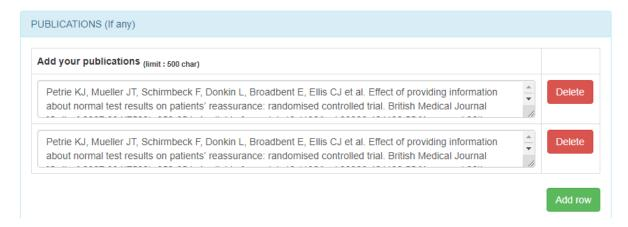
Example



K. Publications (500 characters)

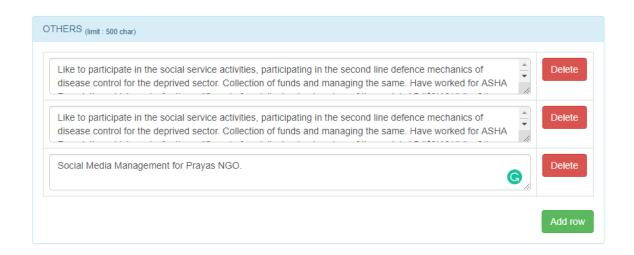
1. Mention the list of your research publications, if any.

Example



L. Others (500 characters)

1. Put any other information in this field, which you feel is suitable to furnish to the recruiters and is not listed above.



For any assistance/queries, contact at:

Ratnesh Pandey (Outreach Team) Mob. 9424311996

Email: ratnesh@iitbhilai.ac.in/outreach@iitbhilai.ac.in